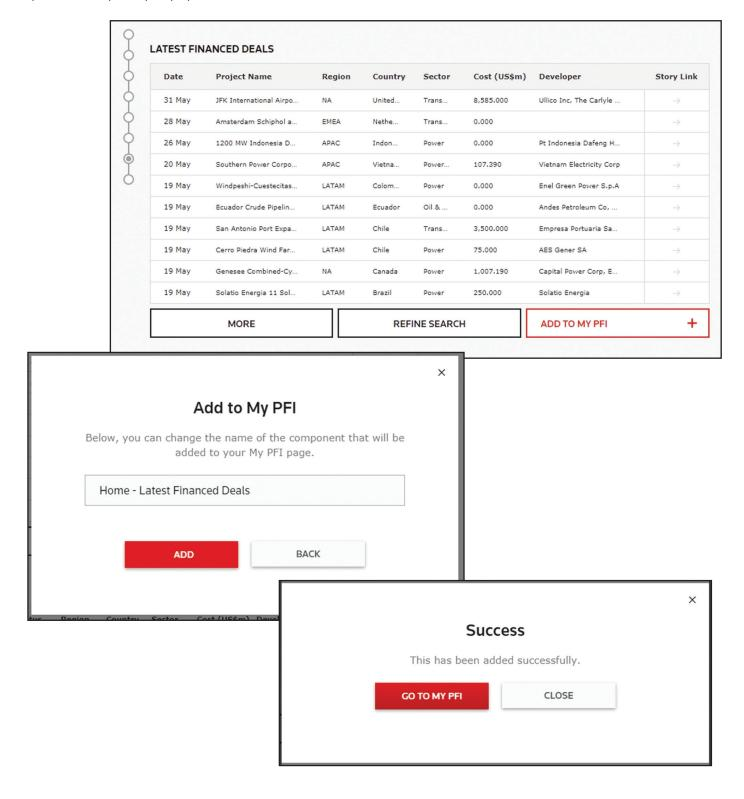
HOW TO USE "MY PFI"

The My PFI feature allows users to build a bespoke page of content entirely relevant to their interests.

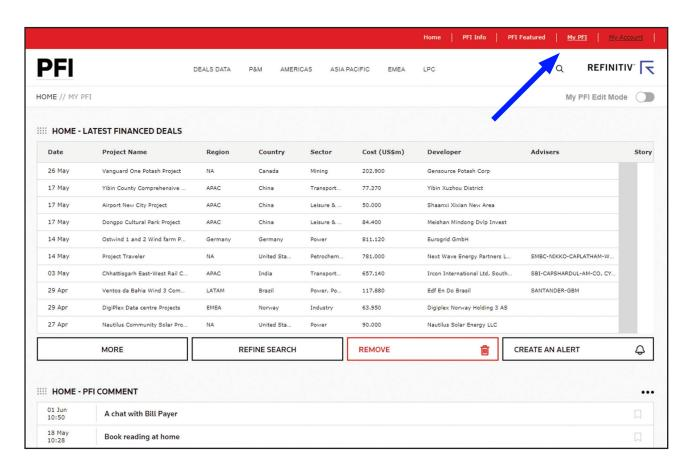
When a story or data component has the "Add to my PFI" button on display simply select and in the pop up either keep the pre populated name or insert a new name relevant to the user.



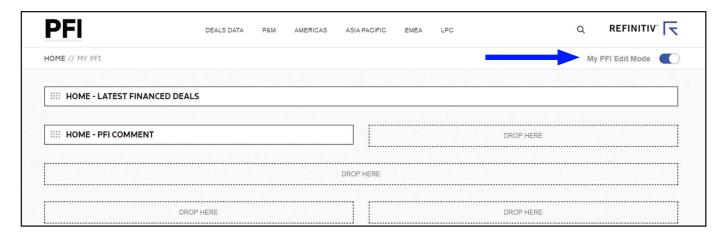




Select the "My PFI" heading at the top of the screen to view the components that have been added. You can edit your My PFI page here.



By switching to "My PFI Edit" mode the user can drag and drop the components to change the display configuration.



FOR MORE INFORMATION ON THE NEW PFI

Visit https://pfie.com/extra/pfi-help Contact your PFI representative or reach out to PFI at IFR.Clientsupport@refinitiv.com.



